




The goods thoroughly unpack, clean from the packing and inspect







The handlebars is necessary strongly to fixed by tools to the higher position








The enable and straighten the handlebars to the upright position by tools

















Fitting of two washers into the holes on the fork



The quick charge from the left side mounted the wheels and properly tightened. When attaching the wheels to make sure that the wheel rotation direction marked on the tires



on the brake shoes



Metal tube of the stand setting up and installation of direction from the upper level on the top position



Put the screw into slot hole and properly tighten by tools







To glue the plastic cap tube of stand







Short time hold the cap after drying the glue is attached to stand 111.12

















Extend brake shoes and remove the wheel from the fork



Into hole in fender install the bolt with washer and through the plastic screwed to the body surface








Pull out the plastic pin from the rear part



Anchor wires attach with screws into the holes in the rear fork













Anchor wires attach with screws into the holes in the rear fork



















- As the **scooter is correctly assembled**, to move and spin front and the rear wheel. If touching and pushing the rim of the brake shoes brake blocks is necessary to enable and adjust.
- **Scooter is designed** to ride and move according to the selected type of scooters. basic breakdown:
 - street scooter m
 - ountain scooter
 - scooter for city traffic
 - freestyle scooter for experience of adrenalin
 - scooter designed for sport
 - scooter for kids
 - scooters for adults
 - scooter is designed for one person driving. If equipped with child seat, is intended also to transport the child (subject to the child's age and weight as specific and according local law)

• The scooter is prohibited:

- to load than what is given scooter designed (riding in two person, jumps from curbs and walls)
- scooter structurally modify in any way (in terms of interference in the frame)
- mandatory accessory for any rider is bike helmet, without which the trip inadmissible
- ride on a scooter is subject to traffic regulations according to local rules, just like riding a bike
- on the another scooter than designed for the freeride is prohibited to fly, jump and otherwise away from the grand
- to the scooter can be connected only trolley approved by manufacture